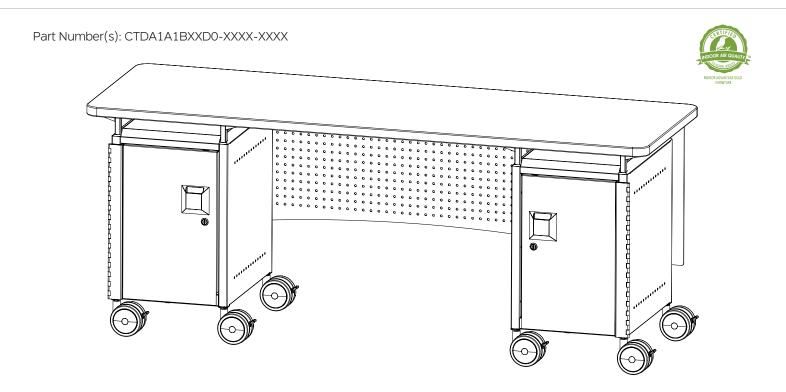


# 100RECO PRODUCT SPECIFICATIONS

# Compass Teacher Desk - Double Cabinet



# TOP:

The top is made of 1 1/8" Particleboard Core with 3mm Flat Vinyl Edge. The work surface is constructed of 45# particleboard core with high-pressure laminate (HPL) top surface and phenolic backer sheet for balanced construction.

# **COMPASS CABINET STORAGE:**

A Compass Cabinet is part of the table for classroom storage. The 29" high desk cabinets can ordered with shelves or 3" totes as standard and locking options of keyed random or alike.

# **MODESTY PANEL:**

The Universal Modesty Panel is made out 12 gauge painted sheet metal and features a smooth, arched profile. It measures 16" high in the center and 19" at either end.

# **CASTERS:**

Eight (8) 100mm casters are constructed from a reinforced nylon with non-marking gray urethane wheels are included for mobile teacher's desks. Four (4) of the casters - two (2) per cabinets - are locking. Casters have a 0.5" x 1" stem.

# **OPTIONS:**

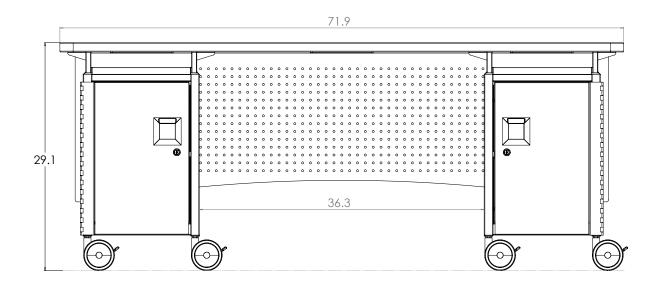
- -Cabinets storage configurable with either shelves or 3" totes
- -Doors locking configurable as either keyed random or keyed alike


#### **COMPLIANCE**

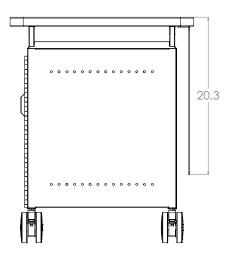
SCS Indoor Advantage Gold Certified

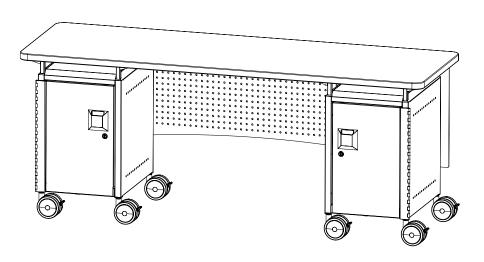
C020824 M030525 Page 1 of 5

# **TABLE DIMENSIONS:**



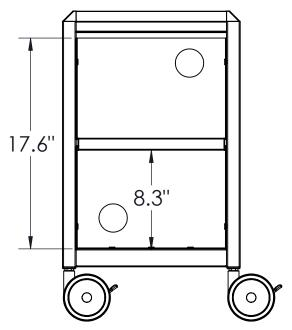




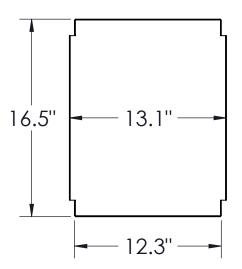


2885 Lorraine Avenue | Temple, TX 76501 p: 800.749.2258 | f: 866.888.7483 www.moorecoinc.com

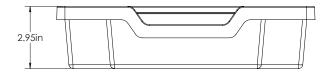
C020824 M030525 Page 2 of 5



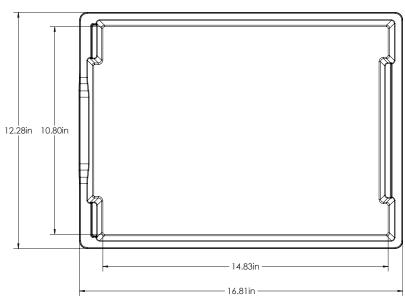
\*\*Assumes equal spacing of shelves\*\*



\*\*Shelf is 1" thick and height-adjustable in 1/2" increments\*\*



\*\*Teacher Desks configured with Totes come standard with five (5) 3" Totes\*\*



# **STOCK LAMINATE OPTIONS:**







8201 Gray Elm

7909 Fusion Maple

5875 Neutral Weft

#### **MATCHING EDGE BAND - STOCK:**







8201 Gray Elm

7909 Fusion Maple

5875 Neutral Weft

# **CABINET PANEL COLOR - STOCK:**



# \*ADDITIONAL FINISH OPTIONS ARE AVAILABLE AT EXTENDED LEAD TIMES\*

# PLEASE CONTACT A SALES REPRESENTATIVE FOR MORE INFORMATION

Base Model No.	Height	Side Panel Option	Door Option	Filling
CTDA1A1B2AD0-XXXX-XXXX	29"	Standard	Doors (Keyed Random)	3" Totes
CTDA1A1B2DD0-XXXX-XXXX	29"	Standard	Doors (Keyed Random)	Shelf
CTDA1A1B5AD0-XXXX-XXXX	29"	Standard	Doors (Keyed Alike)	3" Totes
CTDA1A1B5DD0-XXXX-XXXX	29"	Standard	Doors (Keyed Alike)	Shelf

C020824 M030525 Page 4 of 5



C020824 M030525 Page 5 of 5