





GENERAL PRODUCT FEATURES:

- » 2-seat bench booths, 2-seat lounge booths and single lounge models available in addition to 60" and 72" benches.
- » 2-seat bench booths offered with or without backrests.
- » 2-seat lounge booths and single lounge models available with low or high back panels.
- » 2-seat lounge booths: back and arm cushions are loose as standard and may be interchanged to facilitate alternate directional seating.
- » Attached back and arm cushion option also available; please specify and refer to individual pages for pricing.
- » Single lounge models: back and arm cushions are attached as standard.
- » Legs offered in solid ash.
- » Maximum weight capacity is 350 lbs. per seat for 2-seat models, 350 lbs. for single lounge models and 700 lbs. for 60" W and 72" W benches.
- » Refer to pages 6-7 for power unit options and mounting locations.
- » Please note that Canadian shipments are unable to be shipped blanket-wrapped and a 20% cartoning surcharge will always apply.
- » All dimensions are nominal.

FABRIC APPLICATION:

» With the exception of 60" and 72" benches, upholstery will always be railroaded when a single fabric is specified for the entire unit. When combining two or more fabrics, panel upholstery will be railroaded and balance of upholstery will be up-the-roll.





single fabric application

multi-tone fabric application

» Please note that leather is not available on this series.

INTEGRATED TABLE FEATURES:

- » Standard on all 2-seat models.
- » Table size is $25^{1}/2$ " W x $22^{1}/2$ " D x $1^{1}/4$ " thick.
- » Surface finish options include ash veneer, laminate and Fenix selections with exposed plywood edge.
- » For veneer, wood grain or solid black laminate, and Fenix Nero Ingo (black), edge finish will match top finish color, unless otherwise specified.
- » For all other solid color laminate and Fenix tops, edge to match specified leg finish.

SPECIFICATIONS:

- » All standard and custom wood finishes available on ash.
- » For Alabaster and Super Matte Sable Ash, premium wood finish upcharge applies. Refer to options section for pricing.
- » For custom wood finishes, please add one-time upcharge of \$472 List per color per order.
- » For custom laminates, add \$590 List per color per order. Pre-approval required, please contact client services.
- » Fenix offered in five standard colorways.
- » For non-standard Fenix options, please contact client services for pricing.

FENIX COLORS:

- » FJ0032 Bianco Kos
- » FJ0720 Nero Ingo
- » FJ0725 Grigio Efeso
- » FJ0718 Grigio Londra
- » FJ0724 Grigio BFJromo

ORDERING REQUIREMENTS:

- » Model number
- » Upholstery selection
- » Leg finish
- » Table finish, as applicable
- » Options, as applicable

ORDERING REQUIREMENTS:

- » Model number
- » Upholstery selection
- » Leg finish
- » Table finish
- » Options, as applicable

MODEL NUMBER	PRODUCT SPECIFICATIONS	FABRIC GRADES									
		сом	Α	1	2	3	4	5	6	7	8
8550	Two-Seat Bench Booth W 73 D 26 ¹ / ₂ H 33 ³ / ₄ Seat Height 18 Seat Width 23 ¹ / ₄ Seat Depth 22 6 yds. 140 lbs.	6258	6606	6780	6888	7062	7254	7434	7614	7782	7980
8555	Two-Seat Bench Booth with Backrest W 77 ³ / ₄ D 26 ¹ / ₂ H 33 ³ / ₄ Seat Height 18 Inside Seat Width 20 ³ / ₄ Inside Seat Depth 22 7 yds. 155 lbs.	6546	6952	7155	7281	7484	7708	7918	8128	8324	8555
options -											

37

128

30

-NS06

-FET04

-PFW03

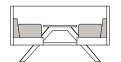
Non-Skid Glides

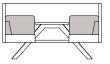
Fenix Table Top Surface

Premium Wood Finish

ORDERING REQUIREMENTS:

- » Model number
- » Upholstery selection
- » Leg finish
- » Table finish
- » Options, as applicable





2-seat lounge booths: back and arm cushions are loose as standard and may be interchanged to facilitate alternate directional seating.

MODEL NUMBER	PRODUCT SPECIFICATIONS					FABI	RIC GR	ADES			
		сом	Α	1	2	3	4	5	6	7	8
8520-L	Two-Seat Lounge Booth, Low Panels W 77 D 27 ¹ / ₂ H 42 ¹ / ₂ Seat Height 18 Inside Seat Width 19 ¹ / ₂ Inside Seat Depth 20 12 yds. 185 lbs.	6996	7692	8040	8256	8604	8988	9348	9708	10044	10440
8520-H	Two-Seat Lounge Booth, High Panels W 77 D 27 ¹ / ₂ H 50 ¹ / ₂ Seat Height 18 Inside Seat Width 19 ¹ / ₂ Inside Seat Depth 20 14 yds. 199 lbs.	7578	8390	8796	9048	9454	9902	10322	10742	11134	11596
OPTIONS											

-NS06	Non-Skid Glides	37
-ATC01	Back and Arm Cushion Attachment Clips	35
-FET04	Fenix Table Top Surface	128
-PFW03	Premium Wood Finish	30

ORDERING REQUIREMENTS:

- » Model number
- » Upholstery selection
- » Leg finish
- » Options, as applicable

Single Lounge, Low Panels W 40 D 26 ¹ / ₂ H 42 ¹ / ₂ Seat Height 18 Inside Seat Width 24 ¹ / ₂ Inside Seat Depth 19 ¹ / ₂ 10 yds. 90 lbs. Single Lounge, High Panels W 40 D 26 ¹ / ₂ H 50 ¹ / ₂ Seat Height 18 Inside Seat Width 24 ¹ / ₂ Inside Seat Width 24 ¹ / ₂ Inside Seat Depth 19 ¹ / ₂ 12 yds. 103 lbs. Single Lounge, High Panels Single Lounge, High Panels Seat Height 18 Inside Seat Width 24 ¹ / ₂ Inside Seat Depth 19 ¹ / ₂ 12 yds. 103 lbs. Single Lounge, High Panels Single Lounge	MODEL NUMBER	PRODUCT SPECIFICATIONS	FABRIC GRADES									
W 40 D 26 ¹ / ₂ H 42 ¹ / ₂ Seat Height 18 Inside Seat Width 24 ¹ / ₂ Inside Seat Depth 19 ¹ / ₂ 10 yds. 90 lbs. Single Lounge, High Panels W 40 D 26 ¹ / ₂ H 50 ¹ / ₂ Seat Height 18 Inside Seat Width 24 ¹ / ₂ Inside Seat Depth 19 ¹ / ₂ 3066 3646 3936 4116 4406 4726 5026 532			сом	Α	1	2	3	4	5	6	7	8
W 40 D 26 ¹ / ₂ H 50 ¹ / ₂ 3470 4166 4514 4730 5078 5462 5822 618 Seat Height 18 Inside Seat Width 24 ¹ / ₂ Inside Seat Depth 19 ¹ / ₂	8510-L	W 40 D 26 ¹ / ₂ H 42 ¹ / ₂ Seat Height 18 Inside Seat Width 24 ¹ / ₂ Inside Seat Depth 19 ¹ / ₂	3066	3646	3936	4116	4406	4726	5026	5326	5606	5936
	8510-H	W 40 D 26 ¹ / ₂ H 50 ¹ / ₂ Seat Height 18 Inside Seat Width 24 ¹ / ₂ Inside Seat Depth 19 ¹ / ₂	3470	4166	4514	4730	5078	5462	5822	6182	6518	6914
OPTIONS												

37

30

-NS06

-PFW03

Non-Skid Glides

Premium Wood Finish

ORDERING REQUIREMENTS:

- » Model number
- » Upholstery selection
- » Leg finish
- » Options, as applicable

MODEL NUMBER	PRODUCT SPECIFICATIONS	FABRIC GRADES									
		сом	Α	1	2	3	4	5	6	7	8
8560	60" W Bench W 60 D 23 ¹ / ₂ H 17 ¹ / ₂ 2 ³ / ₄ yds. 59 lbs.	1923	2083	2163	2212	2292	2380	2462	2545	2622	2713
8572	72" W Bench W 72 D 23 ¹ / ₂ H 17 ¹ / ₂ 3 ¹ / ₄ yds. 70 lbs.	2345	2534	2628	2687	2781	2885	2982	3080	3171	3278
OPTIONS											

37

30

-NS06

-PFW03

Non-Skid Glides

Premium Wood Finish

ORDERING REQUIREMENTS:

» Power unit model number should follow applicable seating model number.

Note: No hardwire option available for these series

MODEL NUMBER	PRODUCT SPECIFICATIONS	LIST
USB1-B (BLACK FINISH)	 WSB Charging Dock 1 Available on all single lounge, 60" W bench and 72" W bench models and is mounted below seats Dimensions: 1" W x 1¹/₄" D x ³/₄" H Black finish 5V DC 2.1A (10.5 watts) USB charging port with blue LED back lighting 96" electrical cord (only length available) UL listed Single lounge models: unit is positioned 4" from right edge as seated. Benches: affixed to side or front of seating unit. For side placement, unit will be centered. For front placement, please specify left, center or right, as seated. 	123
USB3-B (BLACK FINISH) USB3-W (WHITE FINISH)	 USB Charging Dock 3 Available on all single lounge, 60" W bench and 72" W bench models and is mounted below seats Dimensions: 2¹/2" W x 1¹/2" D x ³/4" H Black or white finish One (1) USB-A and one (1) USB-C charging ports with blue LED back lighting 96" electrical cord (only length available) UL listed Single lounge models: unit is positioned 4" from right edge as seated. Benches: affixed to side or front of seating unit. For side placement, unit will be centered. For front placement, please specify left, center or right, as seated. 	164
MT3-B (BLACK FINISH) MT3-W (WHITE FINISH)	 Mini-Tap 3 Available on all single lounge, 60" W bench and 72" W bench models and is mounted below seats Dimensions: 3" W x 3" D x 1³/4" H Black or white finish One (1) simplex outlet, one (1) USB-A and one (1) USB-C charging ports 72" electrical cord (only length available) UL listed Single lounge models: unit is positioned 4" from right edge as seated. Benches: affixed to side or front of seating unit. For side placement, unit will be centered. For front placement, please specify left, center or right, as seated. 	366

ORDERING REQUIREMENTS:

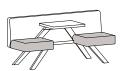
» Power unit model number should follow applicable seating model number.

Note: No hardwire option available for these series

MODEL NUMBER	PRODUCT SPECIFICATIONS	LIST
MT2-B (BLACK FINISH) MT2-W (WHITE FINISH)	Mini-Tap 2 » Available on all single lounge, 60" W bench and 72" W bench models and	336
	is mounted below seats Dimensions: 3" W x 3" D x 13/4" H Black or white finish Two (2) simplex outlets 72" electrical cord (only length available) UL listed Single lounge models: unit is positioned 4" from right edge as seated. Benches: affixed to side or front of seating unit. For side placement, unit will be centered. For front placement, please specify left, center or right, as seated.	330
SPM-72	Surface Power Module 1	
So D .	 Available on two-seat bench and lounge booths and clamps onto rear center of table Dimensions: 5" W x 3¹/2" D x 1³/4" H White finish Unit features two simplex outlets, one USB-A and one USB-C charging ports 72" electrical cord UL listed 	368
SPM-120	Surface Power Module 2	
500	 Available on two-seat bench and lounge booths and clamps onto rear center of table Dimensions: 5" W x 3¹/₂" D x 1³/₄" H White finish Unit features two simplex outlets, one USB-A and one USB-C charging ports 120" electrical cord UL listed 	368

UPHOLSTERY COMBINATIONS:

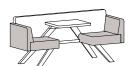
- » Panel upholstery will always be railroaded.
- » When combining two COM/COV fabrics, or fabrics with the same grade, add \$105 List per unit.
- When combining three COM/COV fabrics, or fabrics with the same grade, add \$135 List per unit.
- When combining different grades of fabric, price will be based on the highest grade specified.
- Two-tone upholstery examples and yardage requirements for the most common combinations are listed below. Additional combinations available, please contact client services yardage requirements and pricing.
- Note: Yardage amounts are based on fabric which is plain (i.e. non-directional) and a full 54" wide.
- Appropriate upholstery code must be included.



Code TP1

Model 8550

COM Requirement Seats = $2^3/4$ yds. Back Panel = $3^1/4$ yds.

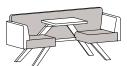


TP2

Code

Model 8555

COM Requirement Seats & Backrests = $4^{1}/_{2}$ yds. Back Panel = $3^{1}/4$ yds.



Code

Model 8555

COM Requirement Seats & Back Panel = 6 yds. Backrests = $2^{1}/4$ yds.

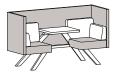


Code

TP4

Model 8520-L

COM Requirement Seats/Back and Arm Cushions = $5^3/4$ yds. Panels = $8^{1}/4$ yds.



Code

TP5

COM Requirement Model Seats & Panels = $10^1/4$ yds. 8520-L Back and Arm Cushions = $3^{1}/4$ yds.



Code

TP6

COM Requirement Model 8520-L Seats = $2^3/4$ yds. Back and Arm Cushions = $3^{1}/4$ yds.

Panels = $8^{1}/4$ yds.



Code

Model 8520-H

COM Requirement Seats/Back and Arm Cushions = $5^3/4$ yds. Panels = $8^{1}/4$ yds.



Code

TPR

COM Requirement Model Seats & Panels = $12^{1}/4$ yds. 8520-H Back and Arm Cushions = $3^{1}/4$ yds.



TP9

Code

Model 8520-H COM Requirement

Seats = $2^3/4$ yds. Back and Arm Cushions = $3^1/4$ yds. Panels = $8^{1}/4$ yds.



Code

Model 8510-L

COM Requirement Seat/Back and Arm Cushions = $4^{1}/4$ yds. Panels = $6^1/4$ yds.



Code

Model **COM Requirement** Seat & Panels = $8^3/4$ yds. 8510-L Back and Arm Cushions = $2^{1}/_{2}$ yds.



Code

Model 8510-L

COM Requirement Seats = $2^{1}/4$ yds.

Back and Arm Cushions = $3^{1}/4$ vds. Panels = $6^{1}/4$ yds.

UPHOLSTERY COMBINATIONS:

- » Panel upholstery will always be railroaded.
- When combining two COM/COV fabrics, or fabrics with the same grade, add \$105 List per unit.
- When combining three COM/COV fabrics, or fabrics with the same grade, add \$135 List per unit.
- When combining different grades of fabric, price will be based on the highest grade specified.
- Two-tone upholstery examples and yardage requirements for the most common combinations are listed below. Additional combinations available, please contact client services yardage requirements and pricing.
- » Note: Yardage amounts are based on fabric which is plain (i.e. non-directional) and a full 54" wide.
- Appropriate upholstery code must be included.



TP13 Code

Model 8510-H COM Requirement Seat/Back and Arm Cushions = $4^{1}/4$ yds. Panels = $6^1/2$ yds.



Code

Model **COM Requirement** Seat & Panels = $8^3/4$ yds. 8510-H Back and Arm Cushions = $3^{1}/4$ yds.



TP15 Code

Model 8510-H

COM Requirement Seat = $2^1/4$ yds.

Back and Arm Cushions = $3^{1}/4$ yds. Panels = $6^1/2$ yds.

Code

TP16

Model 8560

COM Requirement Top of Seat = $1^3/4$ yds. Balance of Bench = $1^{1}/4$ yds.

TP14

Code

TP17

Model **COM Requirement** Top of Seat = 2 yds. 8572

Balance of Bench = $1^{1}/2$ yds.